OCS Exhibit No. 1.1

BEFORE THE PUBLIC SERVICE COMMISSION OF UTAH

IN THE MATTER OF THE REQUEST OF DOMINION ENERGY UTAH FOR

APPROVAL OF A VOLUNTARY : Docket No. 18-057-03

RESOURCE DECISION TO

CONSTRUCT AN LNG FACILITY :

Office of Consumer Services (OCS) Exhibit No. 1.1 As referenced in OCS – 1D Vastag

August 16, 2018

Table of Contents

Dominion Investor Presentation – June 1, 2018	1
DPU 1.12	38
DPU 4.01	39
OCS 2.12	40
OCS 2.17	41
OCS 2 24	44



Important Note to Investors



This presentation contains certain forward-looking statements within the meaning of the Private Securities Litigation Reform Act of 1995 regarding Dominion Energy and Dominion Energy Midstream Partners. The statements relate to, among other things, expectations, estimates and projections concerning the business and operations of Dominion Energy and Dominion Energy Midstream Partners. We have used the words "anticipate", "believe", "could", "estimate", "expect", "intend", "may", "plan", "outlook", "predict", "project", "should", "strategy", "target", "will", "potential" and similar terms and phrases to identify forward-looking statements in this presentation. As outlined in our SEC filings, factors that could cause actual results to differ include, but are not limited to: unusual weather conditions and their effect on energy sales to customers and energy commodity prices; extreme weather events and other natural disasters; federal, state and local legislative and regulatory developments; changes to federal, state and local environmental laws and regulations, including proposed carbon regulations; cost of environmental compliance; changes in enforcement practices of regulators relating to environmental standards and litigation exposure for remedial activities; capital market conditions, including the availability of credit and the ability to obtain financing on reasonable terms; fluctuations in interest rates; changes in rating agency requirements or credit ratings and their effect on availability and cost of capital; impacts of acquisitions, divestitures, transfers of assets by Dominion Energy to joint ventures or to Dominion Energy Midstream Partners, and retirements of assets based on asset portfolio reviews; the expected timing and likelihood of completion of the proposed acquisition of SCANA Corporation, including the ability to obtain the requisite approvals of SCANA's shareholders and timing, receipt and terms and conditions of required regulatory approvals; receipt of approvals for, and timing of, closing dates for other acquisitions and divestitures; the execution of Dominion Energy Midstream Partners' growth strategy; changes in demand for Dominion Energy's services; additional competition in Dominion Energy's industries; changes to regulated rates collected by Dominion Energy; changes in operating, maintenance and construction costs; timing and receipt of regulatory approvals necessary for planned construction or expansion projects and compliance with conditions associated with such regulatory approvals; the inability to complete planned construction projects within time frames initially anticipated; and the ability of Dominion Energy Midstream Partners to negotiate, obtain necessary approvals and consummate acquisitions from Dominion Energy and third-parties, and the impacts of such acquisitions. Other risk factors are detailed from time to time in Dominion Energy's and Dominion Energy Midstream Partners' quarterly reports on Form 10-Q or most recent annual report on Form 10-K filed with the Securities and Exchange Commission.

The information in this presentation was prepared as of June 1, 2018. Dominion Energy and Dominion Energy Midstream Partners undertake no obligation to update any forward-looking information statement to reflect developments after the statement is made. Projections or forecasts shown in this document are based on the assumptions listed in this document and are subject to change at any time. In addition, certain information presented in this document incorporates planned capital expenditures reviewed and endorsed by Dominion Energy's Board of Directors in late 2017. Actual capital expenditures may be subject to regulatory and/or Board of Directors' approval and may vary from these estimates.

This presentation shall not constitute an offer to sell or the solicitation of an offer to buy securities. Any offers, solicitations or offers to buy, or any sales of securities will be made in accordance with the requirements of the Securities Act of 1933, as amended. This presentation has been prepared primarily for security analysts and investors in the hope that it will serve as a convenient and useful reference document. The format of this document may change in the future as we continue to try to meet the needs of security analysts and investors. This document is not intended for use in connection with any sale, offer to sell, or solicitation of any offer to buy securities.

This presentation includes various estimates of EBITDA which is a non-GAAP financial measure. Please see the first quarter 2018 Dominion Energy earnings release kit and the Dominion Energy Midstream Press Release for a reconciliation to GAAP. Please continue to regularly check Dominion Energy's website at www.dominionenergy.com/investors and Dominion Energy Midstream Partners' website at www.dominionenergy.com/investors and Dominion Energy Midstream Partners' website at www.dominionenergymidstream.com/investors.

Investor Relations

Contact information



Thomas E. Hamlin, CFA

VP Financial Planning & Investor Relations (804) 819-2154 thomas.e.hamlin@dominionenergy.com

Sarah Scott

Investor Relations Specialist (804) 819-2315 sarah.m.scott@dominionenergy.com

Steven Ridge

Director, Investor Relations (804) 929-6865 steven.d.ridge@dominionenergy.com

Paul Adams

Investor Relations Specialist (804) 819-2814 paul.t.adams@dominionenergy.com

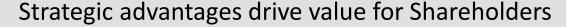
Dominion Energy Investor Relations

P.O. Box 26532 Richmond, VA 23261-6532 Investor.Relations@dominionenergy.com

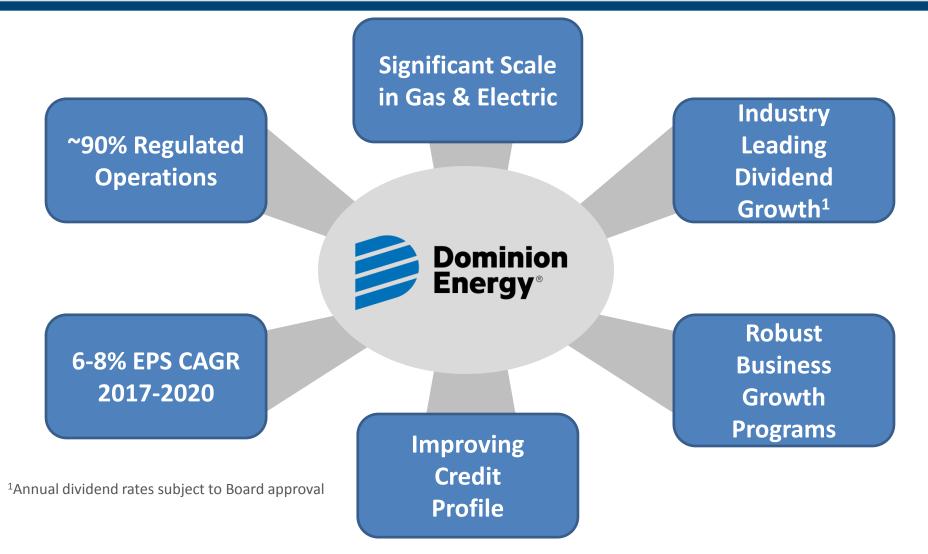
website: dominionenergy.com/investors

3

Dominion Energy







Please refer to page 2 for risks and uncertainties related to projections and forward looking statements.

Financial summary



Dominion Energy and Dominion Energy Midstream Partners

- Addressing credit issues related to tax reform
- Taking aggressive steps to respond to MLP capital markets disruption
- 2018 operating earnings guidance range of \$3.80 \$4.25 per share¹
 - Midpoint of range is 10% higher than the midpoint of our 2017 guidance
 - Expect to produce 2018 results that are above the midpoint of our guidance range
- − 2017 to 2020 operating earnings per share CAGR of 6%−8%
- Affirm 10% annual dividend growth through 2019²
 - 2020 dividend growth between 6% and 10% determined by MLP market²

¹ See pages 30 and 37 of the first quarter 2018 Earnings Release Kit for a reconciliation to GAAP.

² Dividend declarations are subject to board approval.

Please refer to page 2 for risks and uncertainties related to projections and forward looking statements.

Credit improvement initiatives



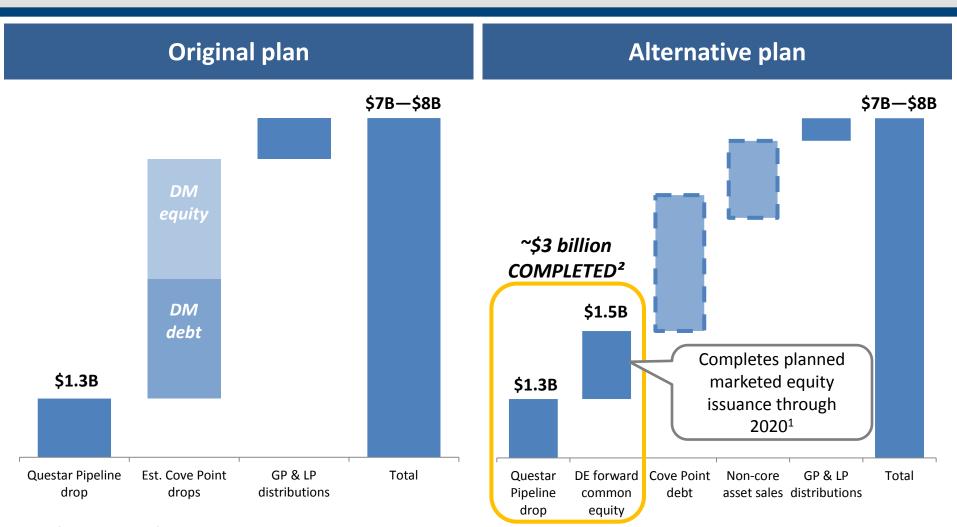
- **▼** \$500 million equity issuance (at-the-market)
 - Completed in January
- **\$1 billion reduction in 2018 and 2019 capital investment**
- - \$6 billion at Dominion Energy
 - \$500 million at Dominion Energy Midstream Partners

Support balance sheet and credit profile particularly with regard to tax reform credit impact

Financing plan update



\$7—\$8 billion of cash returned to Parent between 2016 and 2020



¹ Excludes up to \$300M of annual issuance under DRIP program and potential issuance to SCANA shareholders under proposed merger terms.

² Includes LP & GP distributions received to date

Please refer to page 2 for risks and uncertainties related to projections and forward looking statements.

Dominion Energy Midstream Partners (DM)



Recent events

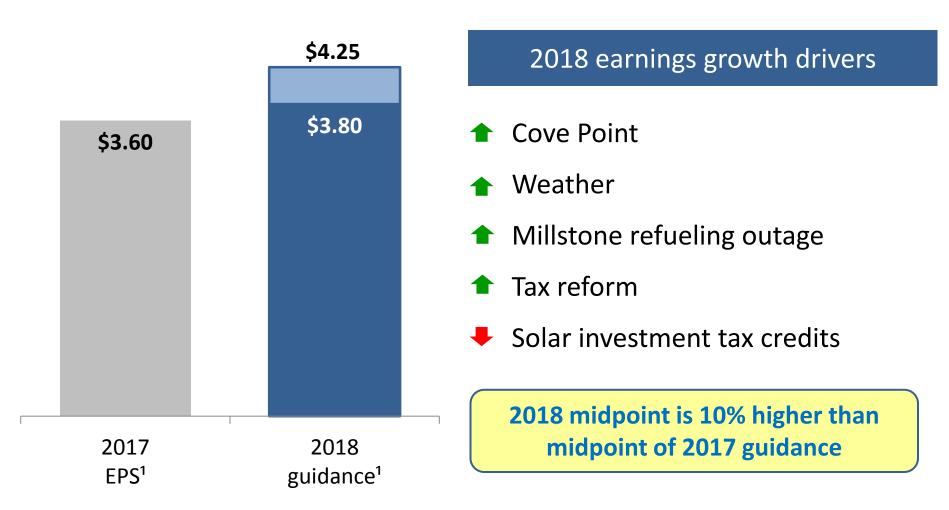
- Filed for expedited rehearing with FERC regarding MLP tax allowance
 - Will take years before any potential impact on DM distributable cash flow
 - Potential impact not material to Dominion Energy earnings
- Cove Point and Atlantic Coast Pipeline remain MLP eligible
 - Dominion Energy retains the ability to drop assets in the future if MLP capital markets and DM unit price provide cost-of-capital benefit
- No planned drop-downs in 2018 absent material improvement in MLP capital market and DM unit price
 - Will continue to recommend 5% quarterly increases in LP unit distributions subject to maintaining approximately 1.0x coverage ratio
- Plan to restructure incentive distribution rights (IDRs) in advance of any future DM equity

Please refer to page 2 for risks and uncertainties related to projections and forward looking statements.

Operating Earnings Guidance

Full-year 2018 (\$ per share)





¹ See pages 29 and 37 of the fourth quarter 2017 Earnings Release Kit for a reconciliation to GAAP. Please refer to page 2 for risks and uncertainties related to projections and forward looking statements.

Virginia Grid Transformation and Security Act of 2018



- Restores State Corporation Commission rate reviews
 - Triennial Reviews in 2021 and 2024
 - Maximum \$50 million rate reduction from first review
 - Certain cap-ex expensed as offset to future customer refunds
- Transform the energy grid eligible for rider recovery
 - Upgrade grid for renewable energy + protect against physical and cyber threats
 - Replace 1970s-era electric meters, detect outages easier, restore power faster
 - Bury more power lines
- Increase renewable energy eligible for rider recovery
 - 5,000 MW of solar up to 16 MW of offshore wind
- Reduce rates, issue refunds
 - \$200 million one-time customer credit
 - ~\$125 million rate reduction from tax reform

SCANA combination overview



Dominion Energy and SCANA Corporation to combine

- Stock-for-stock merger
- \$7.9 billion equity value and \$14.6 billion enterprise value

Grows Dominion Energy's regulated footprint

- Adds attractive regulated utility franchises in fast-growing Southeastern U.S.
- Enhances Dominion Energy's EPS growth; immediately accretive

Immediate and on-going relief to SCE&G customers

- \$1,000 payment and 5% bill reduction for typical residential electric customer
- Additional customer benefits that meaningfully reduce impact of New Nuclear Development costs on South Carolina families and businesses

Termination provisions protect Dominion Energy shareholders

Comprehensive regulatory and legislative solution

Power Generation

Growth project update – Greensville



Construction is on-time & on-budget

- 1,588 MW Gas Fired Combined Cycle plant in Greensville County, VA
 - Will be the largest, most efficient single combined-cycle plant in the U.S.
 - 3-on-1 configuration; Duct burners, inlet air chillers, gas only
- Estimated cost of \$1.3 billion
- Major milestones
 - All major equipment is set
 - Expected first-fire in Q2 2018
 - Expected in-service in late this year

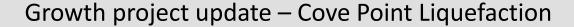




Project is 84% complete

Please refer to page 2 for risks and uncertainties related to projections and forward looking statements.

Gas Infrastructure





Construction is complete Achieved commercial in-service early April

- ~\$4 billion, multi-year project
- First commercial cargo loaded in early April
- 20-year take-or-pay export contracts
- Annual Cove Point EBITDA: ~\$700M



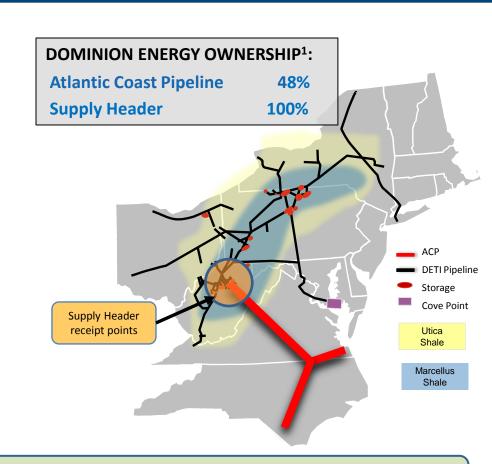
Please refer to page 2 for risks and uncertainties related to projections and forward looking statements.

Gas Infrastructure



Growth project update – Atlantic Coast Pipeline and Supply Header

- Successful tree felling season
 - Completed more than 200 miles
- Construction progress
 - Compressor stations in PA, WV, and NC underway
 - Mainline construction in WV underway
 - Filed for and awaiting FERC approval for NC mainline construction
- Awaiting final VA E&S permit



Expected in-service: Q4 2019

¹ Dominion Energy will construct, operate and manage the pipeline.

Please refer to page 2 for risks and uncertainties related to projections and forward looking statements.

Dominion Energy Future Capital Growth



Reliability, Demand Driven Programs Provide Sustainable Growth

Scal	e	in	Gas	and	t
	E	le	ctric		

Sustainable Infrastructure Programs

Annual Growth Capital¹



- Nuclear Life Extension
- Pumped Storage
- Coastal Offshore Wind (12 MW)
- Solar
- Dispatchable Gas Generation

New Annual
Growth Capital
\$3.7-\$4.2 billion



- Electric Transmission Rebuild
- Substation Reliability
- Critical Security Upgrades
- Strategic Undergrounding
- Other Grid Modernization

~\$1.4

~\$1.3

~\$1.2



- Distribution Pipeline Replacement
- Western Gas Reliability & Expansion
- Transmission Pipeline Expansions
- DETI Infrastructure Modernization

Net Plant to grow 6-7% per year

¹\$'s in billions

Please refer to page 2 for risks and uncertainties related to projections and forward looking statements.

Power Generation



Nuclear Relicensing

Eligible for Rate Rider Recovery¹



- Nuclear life extension from 60 years to 80 years
- License extension requires NRC approval
 - NRC has issued final guidance on application requirements
 - Expect to file application for Surry in Q1 2019
 - North Anna to follow

Eligible for rider recovery

Up to ~\$4
billion of capital
spend over
duration of
program





¹Subject to VA State Corporation Commission (SCC) approval

Please refer to page 2 for risks and uncertainties related to projections and forward looking statements.

VA Pumped Storage

Eligible for Rate Rider Recovery¹



- Virginia legislation supports renewable integration through pumped storage
 - Largest, most efficient utility-scale battery
- Progress made toward site selection in Southwestern Virginia
 - FERC pre-permit application filed September 6, 2017 on one site
 - Awarded a study to Virginia Tech on an additional site
 - Expect final site selection in early 2018
- Investment expected to be up to \$2 billion¹
 - Generation of up to 1,000 MW for a minimum of 10 hours of operation per day
- Dominion Energy already owns and operates the largest pumped-storage plant in the world²
 - 3,000 MW facility in Bath County, Virginia "largest battery in the world"

Up to \$2 billion capital opportunity in public interest

¹Subject to VA SCC approval / deemed to be in the public interest – recoverable through riders.

²Dominion Energy owns 60% of facility, operates 100% Please refer to page 2 for risks and uncertainties related to projections and forward looking statements.

Coastal Virginia Offshore Wind

12 MW Demonstration Project



Two 6-MW wind turbines

- Located ~27 miles off Virginia Beach
- Estimated cost of \$300 million
 - Rider eligible¹

Major Milestones

- Signed agreement and strategic partnership with Ørsted of Denmark, a global leader in offshore wind, June 2017
- Target COD Q4-2020
- Full deployment could lead to development of 2,000 MW of generation





¹Subject to VA SCC approval

Please refer to page 2 for risks and uncertainties related to projections and forward looking statements.



Sustainable Electric Transmission Growth

Eligible for Rate Rider Recovery¹



Optimizing Operational Reliability and Integrating Renewables

- 500 kV Rebuild
 - ~400 mile loop is the backbone of reliability for DomZone (40% complete)
 - ~500 additional miles remaining to be updated



- >500 miles remaining to be updated
- 115 kV Rebuild
 - ~1,300 miles remaining to be updated



- Transmission Substation Reliability and Physical Security Upgrades
 - Replace aging equipment to improve system reliability

Total capex spend of ~\$800 million per year

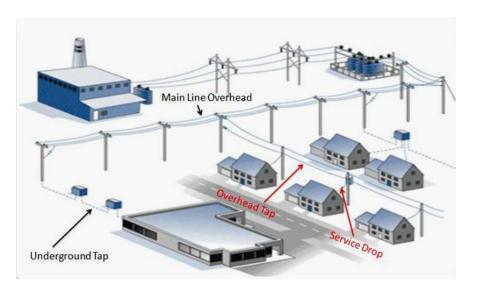
¹Subject to VA SCC approval

Please refer to page 2 for risks and uncertainties related to projections and forward looking statements.

Strategic Undergrounding Program

Eligible for Rate Rider Recovery¹





Designed to place underground ~4,000 miles of most vulnerable distribution tap lines for improved reliability

Represents \$2 billion of rate base additions over duration of 12-year program

- A capex plan designed to ramp to \$175 million per year
 - Legislation provided clear criteria for priority
- Program Benefits:
 - Decreased outage time
 - Decreased outage locations
 - Potential O&M savings

¹Subject to VA SCC approval

Please refer to page 2 for risks and uncertainties releted to projections and forward looking statements.

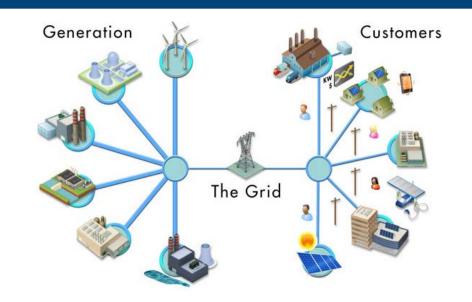
Grid Modernization Program



Actively Developing Plan for Transformational Grid Modernization Effort

Grid Modernization Initiatives:

- Smart meters
- Intelligent grid devices
- Automated control systems
- Communications network
- Grid resiliency
- Customer information platform



Select Benefits

- ✓ Increase renewable integration
- ✓ Enhance customer experience
- Improve resiliency and security

Program will enhance reliability and customer experience

Please refer to page 2 for risks and uncertainties related to projections and forward looking statements.

VA Sales Growth Trends



Achieved Industry Leading Sales Growth in 2017

Virginia boasts an excellent business environment

- Virginia's 3.7% unemployment rate continues to be well below the national average of 4.2%¹
- Strong data center demand
- Large governmental & military presence

- Virginia ranked among the "Best States for Business" by Forbes (#6 – 2016)
- Achieved 1.7% sales growth in 2017²

Expect strong sales growth to continue at least ~1.5%2

¹U.S. Bureau of Labor Statistics as of September 2017.

²Reflects weather-normalized sales growth.

Please refer to page 2 for risks and uncertainties related to projections and forward looking statements.



Gas Distribution Infrastructure Programs

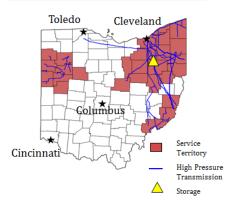


Regulatory frameworks allow for immediate return on investments

Pipeline Infrastructure Replacement Programs

- Accelerate the replacement of aging infrastructure with <u>pre-approved</u> recovery of investment through rates
- Provides additional safety, environmental and service expansion benefits

Dominion Energy Ohio



Dominion Energy West Virginia



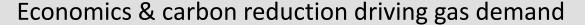
Dominion Energy UT / WY / ID



~\$325 - \$350 million of annual capital spend

Please refer to page 2 for risks and uncertainties related to projections and forward looking statements.

Demand Driven Pipeline Expansions





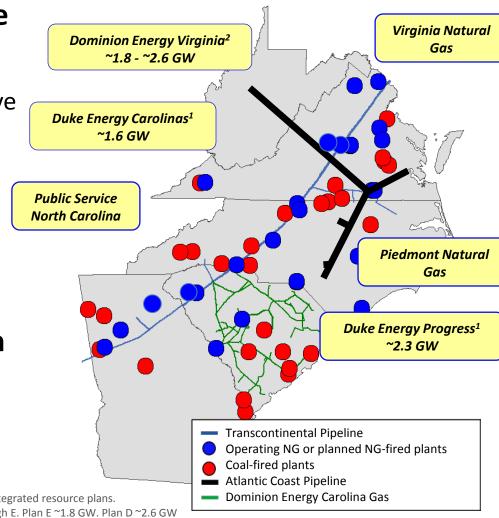
Progress on additional pipeline growth projects

~\$775 million investment to move
 ~950 Mmcf/day

 Planned development of additional ~6 GW¹ of new gasfired generation by 2025

29 GW of coal-fired generation remains in Southeast

~2 GW slated for retirement by
 2025



Note: GW in yellow boxes reflects planned gas generation development from company integrated resource plans. ¹Source: Utility integrated resource plans. ²Dominion Energy May 2018 IRP-Plans B through E. Plan E ~1.8 GW. Plan D ~2.6 GW

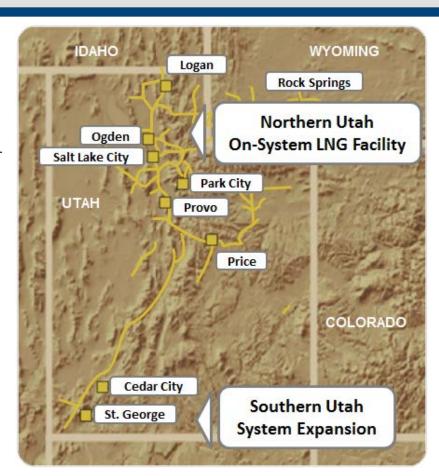
Please refer to page 2 for risks and uncertainties related to projections and forward looking statements.

Western Gas Distribution Projects

New Investments in Reliability and Capacity



- Customer growth over 2.0% per year
- Northern Utah On-System LNG Facility¹
 - Ensures system reliability during critical peakneed periods for growing customer base
 - Dominion Energy brings LNG expertise to deliver best execution possible for customers
- Southern Utah System Expansion¹
 - Provides needed capacity to fastest growing county in the Dominion Energy Utah system



~\$300 million of project investment

¹Subject to regulatory approval

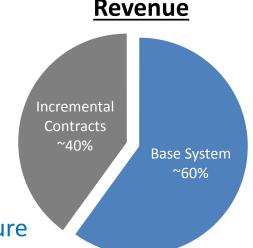
Please refer to page 2 for risks and uncertainties related to projections and forward looking statements.

Gas Infrastructure Regulatory Initiatives



Dominion Energy Transmission Modernization Program¹

- Preparing to file a DETI rate case
 - Base system rates have not been reset since 1994
- Recovery of modernization capital investment through FERC tracker
 - Investments in pipeline, storage and system infrastructure provide reliability, safety, regulatory compliance and service enhancements



~\$250 million of modernization capital spend per year

¹Subject to regulatory approval

Please refer to page 2 for risks and uncertainties related to projections and forward looking statements.

Dominion Energy Future Capital Growth



Reliability, Demand Driven Programs Provide Sustainable Growth

Electric			
	Power Gen.		

Scale in Gas and

Sustainable Infrastructure Programs

Annual Growth Capital¹

- Nuclear Life Extension
- Pumped Storage
- Coastal Offshore Wind (12 MW)
- Solar
- Dispatchable Gas Generation

New Annual Growth Capital \$3.7-\$4.2 billion



- Electric Transmission Rebuild
- Substation Reliability
- Critical Security Upgrades
- Strategic Undergrounding
- Other Grid Modernization

~\$1.4

~\$1.2

6-7% per year

Net Plant to

grow



- Distribution Pipeline Replacement
- Western Gas Reliability & Expansion
- Transmission Pipeline Expansions
- DETI Infrastructure Modernization

~\$1.3

Please refer to page 2 for risks and uncertainties related to projections and forward looking statements.

¹\$'s in billions

30

Dominion Energy EPS Growth





6-8% EPS CAGR 2017 - 2020¹

- ✓ Net Plant Growth 6-7% Per Year
- **✓ VA Power Sales Growth**
- Regulatory Strategy
- **✓** Control Expense Growth

Post 2020
Annual EPS
Growth of At
Least 5%

Appendix: Dominion Energy Fixed Income



2018 Long-term Financing Activities

Excluding SCANA transaction¹ (\$ millions)



Issuer	Planned financings	Status
DEI	ATM: \$500	Completed in January
	DRIP: \$300	On track
	Long-term debt: \$1,000—\$1,500	Replaced with \$1,500 forward equity \$300 complete
Cove Point	\$2,500—\$3,000	To come
VEPCO	\$1,100—\$1,400	\$700 complete
DEGH	\$400—\$600	To come
QGC	\$150	Completed in April
Solar (non-recourse)	\$0—\$400	To come

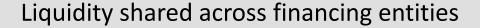
Legend

Dominion Energy, Inc. (DEI) Virginia Electric and Power Company (VEPCO) Dominion Energy Gas Holdings, Inc. (DEGH) Questar Gas Company (QGC)

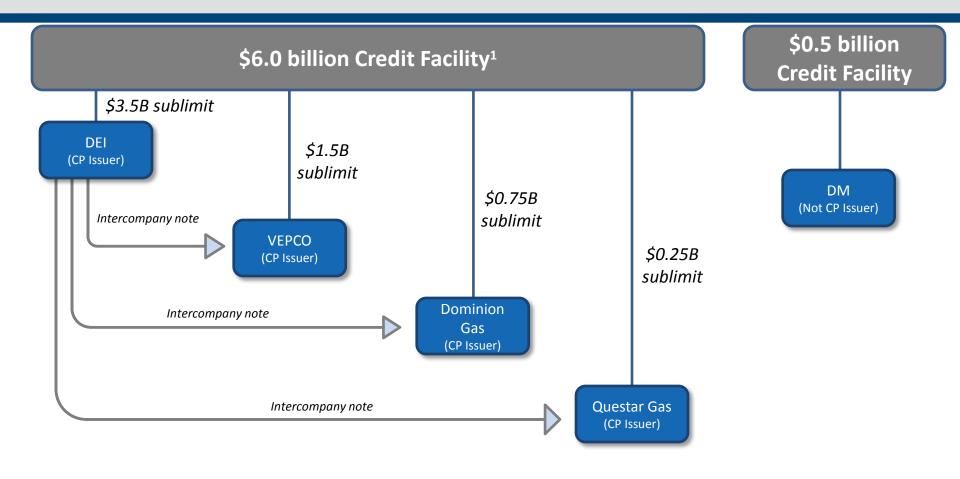
Please refer to page 2 for risks and uncertainties related to projections and forward looking statements.

¹ Note: Excludes Atlantic Coast Pipeline, Dominion Midstream and SCANA-related financing activities as well as commercial paper and other short-term debt financings. Italicized text represents update from original guidance.

Dominion Energy Liquidity







Liquidity managed via sublimits and inter-company borrowing via DEI

1. Sublimits can be modified unilaterally at the Borrower's request up to six times per year.

Please refer to page 2 for risks and uncertainties related to projections and forward looking statements.

DEI Credit Improvement Initiatives



— Announced Credit Improvement initiatives in late March:

- Committed to near-term credit profile improvement
 - Issued \$1.5Bn of equity via forward sale in early April
 - Progressing with Capex reduction plans for 2018 and 2019
- Plan to reduce parent-level debt with proceeds from financing at Cove Point
 - Expect to issue project-level debt in range of \$2.5-3.0Bn
 - Debt will be structured with flexibility so as to not constrain potential future drops to DM
- Pursuing non-core asset sales to support credit profile and regulated growth capital investments
 - Could include Blue Racer Midstream

Please refer to page 2 for risks and uncertainties related to projections and forward looking statements.

Credit Ratings Profile



Target Credit Ratings:

DEI: High Triple-B range

- Utility OpCos: Single-A range
- Committed to A-2/P-2/F2
 ratings for the Commercial
 Paper Program at DEI
- Plan to achieve 30 40%
 parent-level debt by end of 2018

Dominion Energy, Inc.	Moody's	S&P	Fitch
Corporate/Issuer	Baa2	BBB+	BBB+
Senior Unsecured Debt Securities	Baa2	BBB	BBB+
Junior Subordinated Notes	Baa3	BBB	BBB
Enhanced Junior Subordinated Notes	Baa3	BBB-	BBB-
Short-Term/Commercial Paper	P-2	A-2	F2
Outlook	Negative	Negative	Stable
Virginia Electric and Power Company	Moody's	S&P	Fitch
Corporate/Issuer	A2	BBB+	A-
Senior Unsecured Debt Securities	A2	BBB+	Α
Short-Term/Commercial Paper	P-1	A-2	F2
Outlook	Stable	Negative	Stable
Dominion Energy Gas Holdings, LLC	Moody's	S&P	Fitch
Corporate/Issuer	A2	BBB+	A-
Senior Unsecured Debt Securities	A2	BBB+	A-
Short-Term/Commercial Paper	P-1	A-2	F2
Outlook	Negative	Negative	Negative
Questar Gas	Moody's	S&P	Fitch
Corporate/Issuer	A2	BBB+	A-
Senior Unsecured Debt Securities	A2	BBB+	Α
Short-Term/Commercial Paper	P-1	A-2	F2
Outlook	Negative	Negative	Stable

Α3

A3

N/A

Stable

BBB

BBB

N/A

Negative

N/A

N/A

N/A

N/A

Please refer to page 2 for risks and uncertainties related to projections and forward looking statements.

Outlook

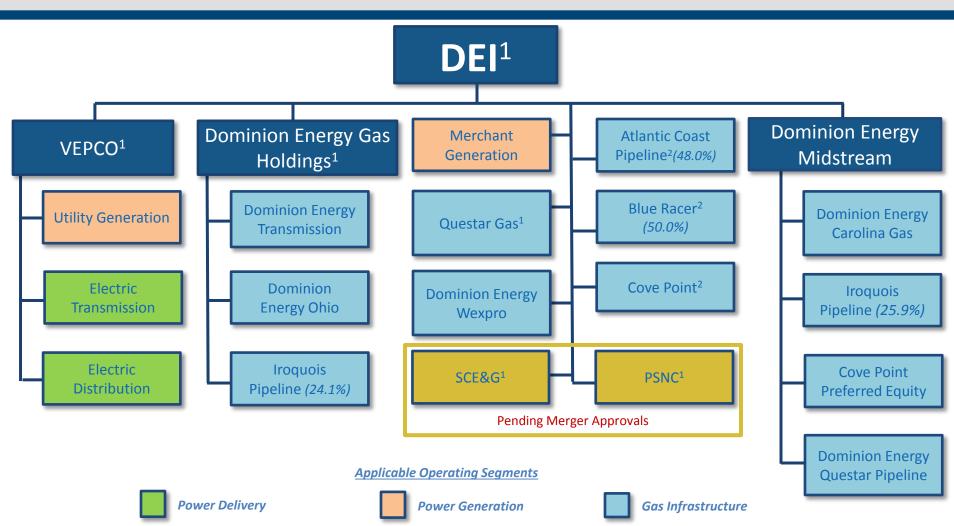
Corporate/Issuer

Senior Unsecured Debt Securities

Short-Term/Commercial Paper

Financing Structure with Operating Segments





¹ Indicates current issuer of registered debt securities

²Dominion Energy's interests in ACP, Blue Racer and Dominion Energy Cove Point are subject to ROFOs which have been granted to the MLP.

Please refer to page 2 for risks and uncertainties related to projections and forward looking statements.

P.S.C.U. Docket No. 18-057-03 DPU Data Request No. 1.12 Requested by Division of Public Utilities Date of DEU Response 6/22/2018

DPU 1.12: Regarding Mr. Platt's testimony beginning on line 223, please provide every instance similar to the Coalville incident that the Company has had in the last 20 years and the cost to the Company for each.

Answer:

The table below shows the requested data in the Company's possession. The incidents prior to 2013 are estimated. Where data is omitted, the Company does not have the requested information.

Date	Location	Approximate Number of Customers	Approximate Cost to Restore Service
1/6/2017	Coalville	600	\$100,000
10/31/2013	Monticello	730	-
~8/8/2011	Glendale		
~12/15/2010	Saratoga		
2008	Ogden Valley		

Prepared by: Matthew Bartol, GM Engineering & Project Management Mike Platt, Manager, Engineering

P.S.C.U. Docket No. 18-057-03 DPU Data Request No. 4.01 Requested by Division of Public Utilities Date of DEU Response July 10, 2018

DPU 4.01: The following questions refer to the information presented in slide 11 of the technical conference concerning the probability of supply shortfalls on cold winter days.

- a. Please provide additional information for each instance identified. Additional information should include the date of each occurrence, the mean temperature, the amount of the shortfall or cut, the reason and duration of supply shortfall, and the applicable pipeline.
- For each instance where the temperature was below 30 degrees, please b. provide additional information to explain what actions were taken to resolve the supply shortfall.
- For each instance where the temperature was below 30 degrees, how many c. instances resulted in loss of service to retail customers?
- d. If any retail customers did lose service, please provide the number of customers and the duration of the outage.

The information provided in Slide 11 was representative of supply reductions Answer: from Dominion Energy Questar Pipeline.

- Additional information on each of the supply reductions are provided in DPU 4.01 Attachment 1. Column A represents the date of each cut. Column B represents the cycle the cut occurred. Columns C through I include the volume of the cuts summed by the code representing the reason for the cuts. Column J represents the total cuts per cycle. Column K represents the mean temperature for the day.
- The Company does not have documentation detailing the remedy to b. resolve each individual occurrence. In general the issues have been resolved through the use of storage withdrawals from the Aquifers. On non-Design Peak Days, the Aquifers are held in reserve to ensure supply reliability. However, on a design peak day, the Aquifers are required as part of the Design Peak Day supply plan.
- The loss of supply has not led to the loss of service to customers. c. However, loss of service would be expected if supply was lost on a Design Peak Day.
- See c. above. d.

William Schwarzenbach, Manager, Gas Supply Prepared by:

P.S.C.U. Docket No. 18-057-03 OCS Data Request No. 2.12 Requested by Division of Public Utilities Date of DEU Response July 31, 2018

OCS 2.12: Reference OCS Exhibit 1.04a Attachment. Please identify the extent to which the identified storage contracts are delivered under DEU's DEQP T-1 contracts.

Answer:

The gas from the six storage contacts with DEQP and the Spire (Ryckman Creek) storage contract are all delivered to the DEU city gate on DEQP T-1 contracts. Each of the storage facilities are primary receipt points on a DEQP T-1 contract. The firm path MDQ for each of the storage facilities is as follows:

As of July 1, 2018

MAP	Storage Facility	Total Capacity	MAP 164 WF	MAP 334 Vernal	MAP 166 Indianola
66	Clay Basin QPC WD	216,887	181,887	5,000	30,000
82	Leroy Storage WD	55,128	55,128	-	
420	Ryckman Storage Withdrawal	16,600	16,600	-	
97	Chalk Creek Storage	14,700	14,700	-	
98	Coalville Storage WD	62,500	62,500	-	

The primary delivery point for the majority of the storage contracts is MAP 164 WF (Wasatch Front). The Clay Basin capacity exceeds the anticipated withdrawal capacity on the Clay Basin contracts on a peak day. This capacity is planned to be amended to other supply points based on the availability of withdrawals on any given day.

Prepared by: Will Schwarzenbach III, PE, Manager, Gas Supply

P.S.C.U. Docket No. 18-057-03 OCS Data Request No. 2.17 Requested by Division of Public Utilities Date of DEU Response August 1, 2018

- OCS 2.17: With respect to the outages identified in response to DPU data request number 1.12, please provide:
 - a. the specific location of the problem or issue that caused the outage,
 - b. a description of the geographic location and extent of the outage experienced,
 - c. the duration of any outage,
 - d. a description of how the outage was resolved in order to return service to customers, and
 - e. whether the Company's proposed LNG plant would have prevented the outage. Please explain why or why not.

Answer:

1. Coalville:

- a. The town of Coalville is primarily fed off of a tap from Questar Pipeline's Main Line 3 (CV0001). This tap included a rotary meter for measurement. Foreign material, possibly weld slag, became lodged in the meter and caused it to bind up. This effectively shut off gas to the town.
- b. Almost the entire town of Coalville.
- c. One day to relight customers.
- d. The bound-up meter was removed and replaced. Once replaced, gas flow and service was returned to the town.
- e. The proposed LNG plant in Magna would not have prevented these outages, many of which were on small isolated systems. The LNG plant is designed and located to prevent large scale outages from a supply shortfall along the Wasatch Front.

2. Monticello:

a. The town of Monticello is fed off of a single tap from Williams Pipeline.
 During routine maintenance Williams Pipeline inadvertently left one of its valves partially closed. This restricted gas flow to Dominion Energy's

Feeder Line 98 and the town of Monticello. When weather turned cold, demand exceeded upstream supply (due to the closed valve) and the town was lost.

- b. The entire town of Monticello.
- c. Two days to relight customers.
- d. Williams Pipeline opened the closed valve. Once opened, gas flow and service was returned to the town.
- e. The proposed LNG plant in Magna would not have prevented these outages, many of which were on small isolated systems. The LNG plant is designed and located to prevent large scale outages from a supply shortfall along the Wasatch Front.

3. Glendale:

- a. When Dominion Energy's Feeder Line 12 was commissioned, the line was not properly purged. This resulted in nitrogen entering the distribution system. While nitrogen is inert, it displaced enough natural gas to cause outages for customers in the area.
- b. A small portion of the Glendale neighborhood in SLC.
- c. Less than one day to relight customers.
- d. The nitrogen was then purged from the system and some blended out.
 Customers within the affected area were relit.

The proposed LNG plant in Magna would not have prevented these outages, many of which were on small isolated systems. The LNG plant is designed and located to prevent large scale outages from a supply shortfall along the Wasatch Front.

4. Saratoga:

a. At the time, the town of Saratoga was primarily fed off of a single regulator station (TG0001). This station included a rotary meter to measure gas off of Dominion Energy's Feeder Line 85 which serves the Lakeside Power Plant. Inline with this meter was an orifice plate to limit gas flow and protect the meter from damage. On a particularly cold day, downstream demand exceeded the orifice plate's capacity and gas flow was choked off. This caused downstream pressures to drop to the point that customers were lost.

- b. A portion of Saratoga Springs.
- c. Less than one day to relight customers.
- d. The meter was temporarily bypassed and ultimately replaced with one that had additional capacity. Once bypassed, pressures were adequate and service was restored to customers.
- e. The proposed LNG plant in Magna would not have prevented these outages, many of which were on small isolated systems. The LNG plant is designed and located to prevent large scale outages from a supply shortfall along the Wasatch Front.

5. Ogden Valley:

- a. Ogden Valley is fed off of a single tap from DEQP Main Line 3 (QPC0024 in Mtn. Green) via Dominion Energy's Feeder Line 83. Gas is delivered into Feeder Line 83 through a control valve with a pressure set point. Due to a control system failure, the set point dropped below the minimum needed to maintain service to all customers in Ogden Valley.
- b. Portions of Ogden Valley.
- c. One day to relight customers.
- d. The control valve was reset. Once reset, Feeder Line 83 was packed with gas and service restored to customers.
- e. The proposed LNG plant in Magna would not have prevented these outages, many of which were on small isolated systems. The LNG plant is designed and located to prevent large scale outages from a supply shortfall along the Wasatch Front.

Prepared by: Matt Bartol, General Manager of Operations

P.S.C.U. Docket No. 18-057-03 OCS Data Request No. 2.24 Requested by Division of Public Utilities Date of DEU Response July 31, 2018

OCS 2.24:

Please refer to the Company's response to DPU 3.14 where the Division asked the Company to demonstrate that the 150,000 Dth/day was ample supply for the Wasatch Front system during an unknown peak event. The Company responded "The question was answered during the discussion of slide 24 in the June 9th [sic] technical conference." Please provide the answer to DPU question 3.14 in writing with supporting documentation.

Answer:

It was assumed that an "unknown peak event" was referring to a supply shortfall of 150,000 Dth on the system. As was explained in the technical conference, the 150,000 Dth amount is representative of the shortfalls the Company has seen on the system over the last few years. FDR 1.01 and FDR 1.03 provide system modeling results assuming this supply shortfall on various points on the system on a cold winter day. As the modeling results show, utilizing the LNG system during the modeling scenarios helps to offset the supply shortfalls and maintain adequate pressures on the system.

Prepared by: Kelly B. Mendenhall, Director, Regulatory & Pricing